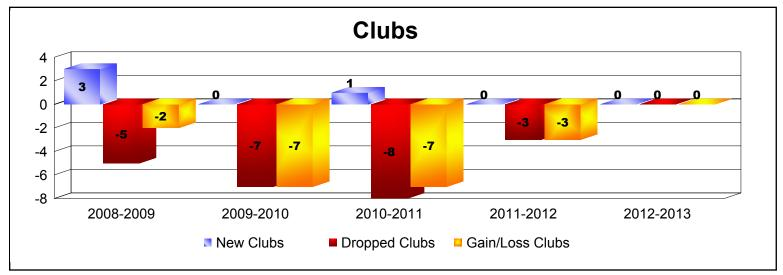
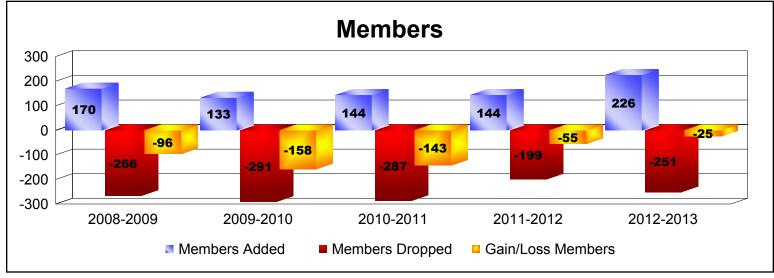
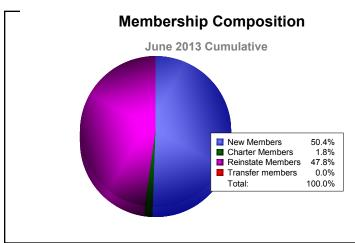
District B 1

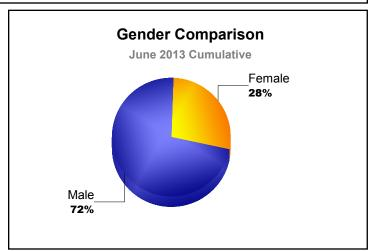
As of June 2013 Cumulative

Year	New Clubs	Dropped Clubs	Gain/ Loss Clubs	New Members	Charter Members	Reinstate Members	Transfer Members	Total Member Added	Total Members Dropped	Gain/ Loss Members
2008-2009	3	-5	-2	75	70	25	0	170	-266	-96
2009-2010	0	-7	-7	69	0	59	5	133	-291	-158
2010-2011	1	-8	-7	74	20	49	1	144	-287	-143
2011-2012	0	-3	-3	85	0	58	1	144	-199	-55
2012-2013	0	0	0	114	4	108	0	226	-251	-25
Average	1	-5	-4	83	19	60	1	163	-259	-95









MBR0065 Page 1 of 1 9/12/2013 11:21:31AM